YOUTH PROGRAMS & ANAPHYLAXIS AND EPINEPHRINE AUTO-INJECTORS

Training Information

- 1. If there is a child attending a youth program who carries an anaphylaxis and epinephrine auto-injector, there must be a trained program staff in the immediate vicinity of the camper at all times (an area in which an individual is physically present with a child and can see, hear, direct and assess the activities of the child).
- 2. This training is specifically designed for the EpiPen Anaphylaxis and Epinephrine Auto-Injector. It does not provide details for a generic or the Auvi-Q Anaphylaxis and Epinephrine Auto-Injector. If a child is using a generic or the Auvi-Q brand, further instruction will need to be provided by the parent/guardian along with further review of the product's patient information/instruction information.

Generic:

http://www.epinephrineautoinject.com/how to use epinephrine injection USP auto injector.php

Auvi-Q:

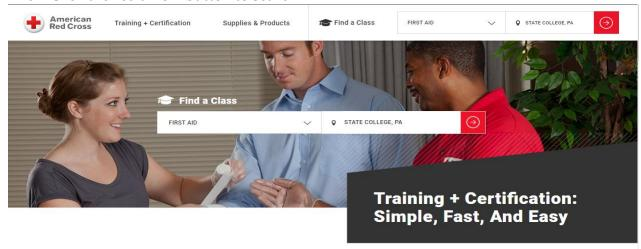
https://www.auvi-q.com/patient-information/

- 3. Penn State should reimburse program staff for training cost/time. The cost of this course is \$30.00 per person.
- 4. If appropriate, work together with the child's parent/guardian to obtain a specific <u>emergency care</u> <u>plan</u>.
- 5. Further suggestions for managing food allergies at camp can be found here: http://www.acacamps.org/resource-library/public-policy/epinephrine-auto-injectors-accessibility-laws-camps
- 6. If there is a situation in which an anaphylaxis and epinephrine auto-injector is used at camp, please complete the <u>PSU Risk Management Incident Form</u> and submit as directed.
- 7. Include this information in your programs emergency management plan.
- 8. If you have any questions, contact Youth Programs Compliance.

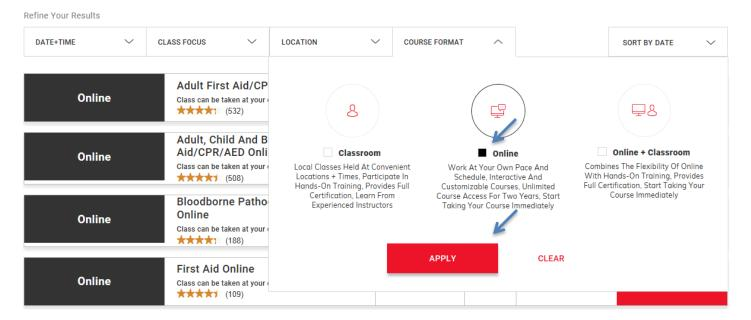
Phone Number: (814) 865-8785

Email: stw126@psu.edu

- 1. Create an account (or sign into an existing account) by visiting: https://www.redcross.org/take-a-class/sign-in?original=%2Ftake-a-class%2Fmy-account
- 2. After sign up, this page will appear to "Find a Class"
 - a. Though the class will be online, write a city in the location box
 - b. In the "Select a Class Type" drop down menu, select "First Aid"
 - c. Click the red arrow button to search



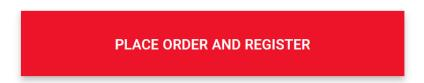
- 3. Once you reach this page pictured below...
 - a. Click the "Course Format" drop down menu
 - b. Click the checkbox next to "Online"
 - c. Click the red button that says "Apply"



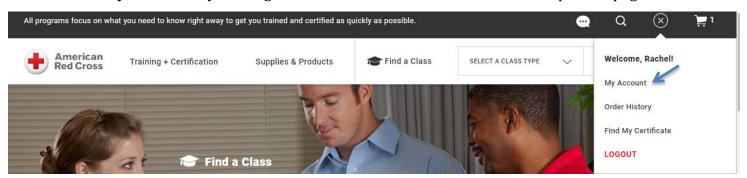
4. **Click on "Sign Me Up"** located to the right of the class listed as "Anaphylaxis and Epinephrine Auto-Injector – Online Course"



- 5. Enter all payment information
 - a. Enter payment information and click on "Register and Pay Now" button at the bottom
 - b. You will receive reimbursement for this training, so save a copy of your receipt



6. **Go to "My Account"** by clicking on the circle next to the cart icon at the top of the page



7. On the page that appears, **Go to the "My Classes" section and click on "Go To Online Course Launcher"**

- 8. A new tab on your web browser will open called "Saba"
 - a. On the page that appears, click the "Launch" option under the "Actions" section



- 9. Once you have completed the course, print your certificate and give it to your program director
 - a. If you forget to do so, you can access your certificate later by going to the "My Account"
 - b. Click on "Get Certificate" under the "Anaphylaxis and Epinephrine Auto-Injector Online Course" course listing
 - c. You should get an email that gives you a link to your certificate as well*
- 10. Order your complimentary training device by calling toll free (866)367-2678

Additional Information

- 1. If there is a child attending camp who carries an epi pen, there must be a trained camp staff in the immediate vicinity of the camper at all times (an area in which an individual is physically present with a child and can see, hear, direct and assess the activities of the child).
- 2. This training is specifically designed for the EpiPen Anaphylaxis and Epinephrine Auto-Injector. It does not provide details for the generic or the Auvi-Q Anaphylaxis and Epinephrine Auto-Injector. If a child is using generic or the Auvi-Q brand, further instruction will need to be provided by the

parent/guardian along with further review of the product's patient information/instruction information.

Generic:

http://www.epinephrineautoinject.com/how to use epinephrine injection USP auto injector.php

Auvi-Q: https://www.auvi-q.com/patient-information/

- 3. Penn State should reimburse employees for training cost/time.
- 4. Work together with the child's parent/guardian to obtain a specific emergency care plan.
- 5. Further suggestions for managing food allergies at camp can be found here.
- 6. If there is a situation in which an epi pen is used at camp, please complete the <u>PSU Risk Management Incident Form</u> and submit as directed.