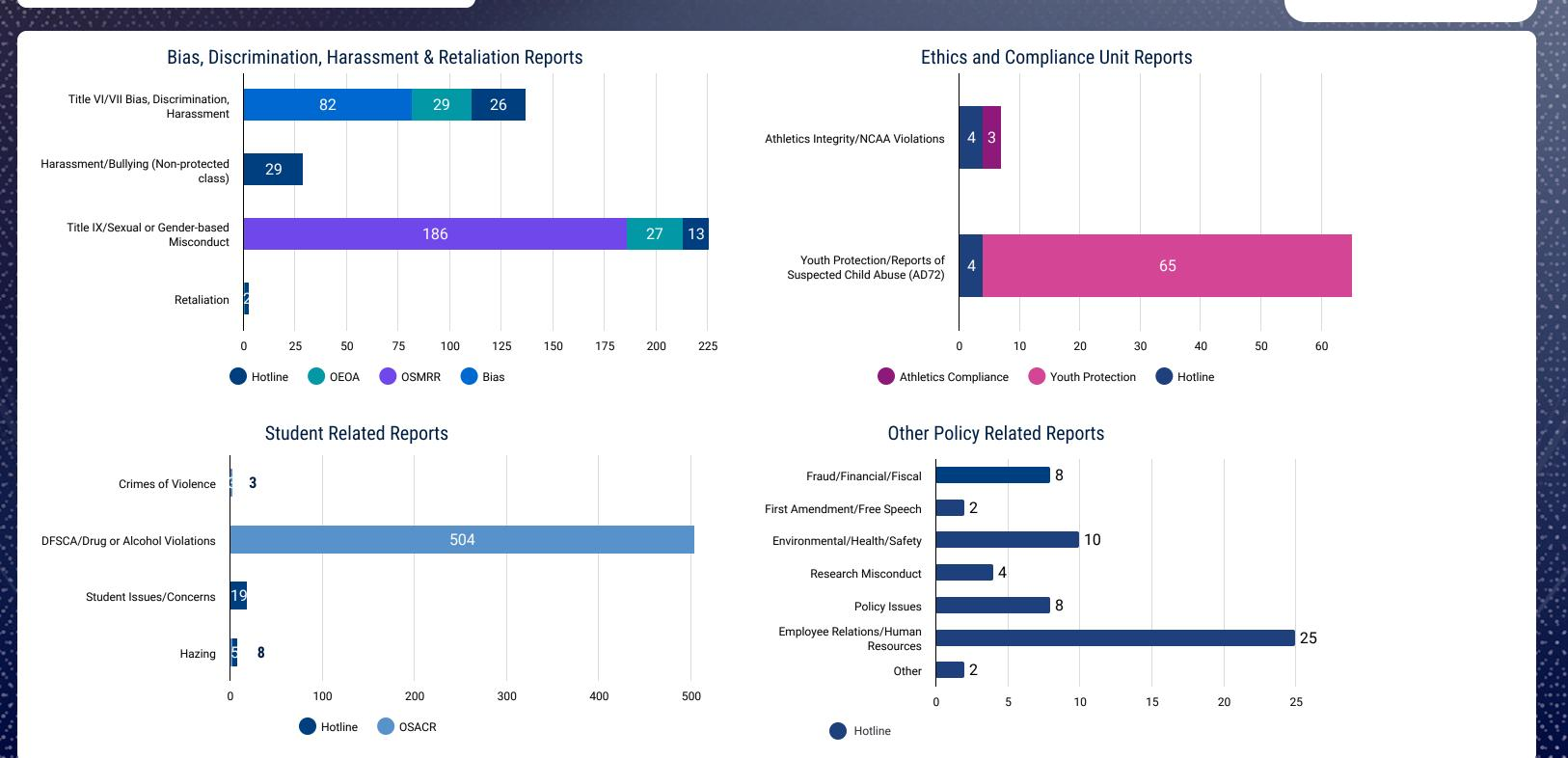


Issues Reported- Hotline & Non-Hotline

Total Hotline Reports Opened (Q3)

161



Outcomes (Hotline)

Total Hotline Reports Closed (Q3)

120

Outcome	Substantiated	Unsubstantiated	Partially Substantiated	Non- Investigative Issue	Insufficient Information Provided	Report Withdrawn	Resources Provided	Inactive
Totals	11	36	15	26	14	9	8	1

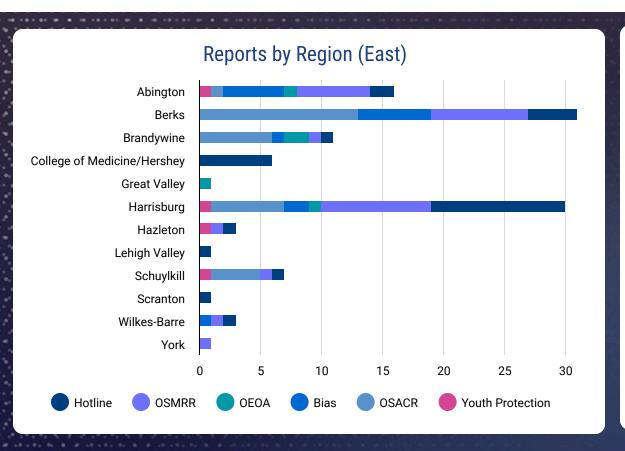
Outcomes (Non-Hotline)

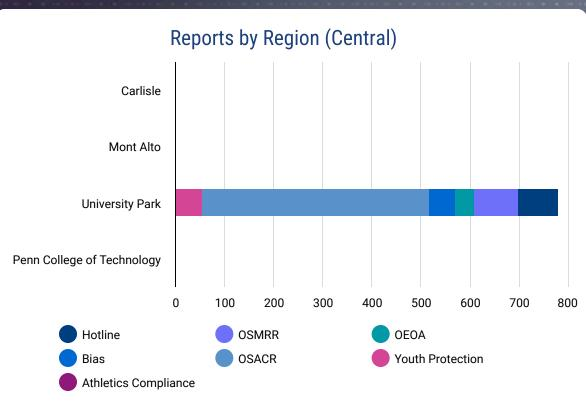
Includes data from the Office of Equal Opportunity and Access, the Office of the Vice President for Educational Equity (Including Report Bias), the Office of Sexual Misconduct Reporting and Response, and the Office of Student Accountability and Conflict Resolution.

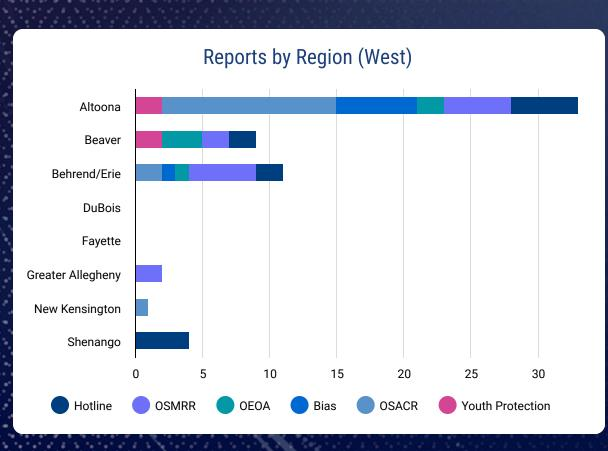
Outcome	Formal Resolution	Informal Resolution	Administrative Directive	Dismissed/ No Process	Inactive/FYI/ Document Only	Referred to Proper Unit	Insufficient Information Provided	Referred to Proper Authorities	Other
Totals	199	222	1	79	24	58	2	65	58

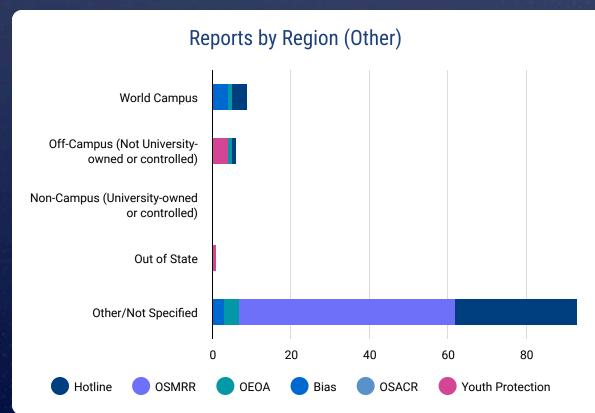
*Other: Cases with no resolution type, dismissed, advisory letters, report filed elsewhere

Appropriate resources are offered and provided to all complainants, respondents, and involved parties in reports made to the above mentioned offices.









Campus/Location	Total Reports
Abington	16
Altoona	33
Beaver	9
Behrend/Erie	11
Berks	31
Brandywine	11
Carlisle	2
COM/Hershey	6
DuBois	0
Fayette	0
Great Valley	1
Greater Allegheny	2
Harrisburg	30
Hazleton	3
Lehigh Valley	1
Mont Alto	2
New Kensington	1
Schuylkill	7
Scranton	1
Shenango	4
University Park	780
Wilkes-Barre	3
World Campus	9
York	1
Penn College of Technology	0
Off-Campus	6
Non-Campus (University- owned)	0
Out of State	1
Other/Unknown/Not Specified	93